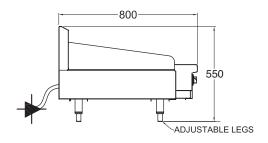


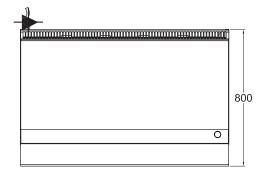
## 800 SERIES GRIDDLE PLATE

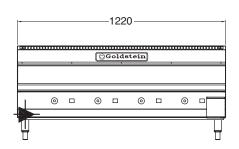
12 mm plate

## **GPEDB48** - Electric

- · I2 mm thick Smooth Mild Steel Plate maximizes heat transfer to food
- · Stainless Steel fascia and sides, spill zone and grease can for ease of cleaning
- Thermostat control
- · Front grease trough, generous chute and catcher







## **GPEDB48**

## **SPECIFICATION**

Dimensions (WxDxH)	1220 x 800 x 550 mm
Plate size (WxDxH)	1200 x 520 x 12 mm
Electric connection	3 phase, 415V + N + E

→ 3 Phase, 4I5V + N + V

Rating	24 kW
Weight	120 kg
Packed	0.5 m <sup>3</sup>

Australia's premier food service equipment manufacturer











